# Global burden of recurrent vulvovaginal candidiasis: a systematic review





David W Denning, Matthew Kneale, Jack D Sobel, Riina Rautemaa-Richardson

Recurrent vulvovaginal candidiasis is a debilitating, long-term condition that can severely affect the quality of life of affected women. No estimates of the global prevalence or lifetime incidence of this disease have been reported. For this systematic review, we searched PubMed, Embase, and Web of Science databases for population-based studies published between 1985 and 2016 that reported on the prevalence of recurrent vulvovaginal candidiasis, defined as four or more episodes of the infection every year. We identified 489 unique articles, of which eight were included, consisting of 17 365 patients from 11 countries. We generated estimates of annual global prevalence, estimated lifetime incidence and economic loss due to recurrent vulvovaginal candidiasis, and predicted the number of women at risk to 2030. Worldwide, recurrent vulvovaginal candidiasis affects about 138 million women annually (range 103–172 million), with a global annual prevalence of 3871 per 100 000 women; 372 million women are affected by recurrent vulvovaginal candidiasis over their lifetime. The 25–34 year age group has the highest prevalence (9%). By 2030, the population of women with recurrent vulvovaginal candidiasis each year is estimated to increase to almost 158 million, resulting in 20 240 664 extra cases with current trends using base case estimates in parallel with an estimated growth in females from 3 · 34 billion to 4 · 181 billion. In high-income countries, the economic burden from lost productivity could be up to US\$14 · 39 billion annually. The high prevalence, substantial morbidity, and economic losses of recurrent vulvovaginal candidiasis require better solutions and improved quality of care for affected women.

#### Introduction

Surveys suggest that about 75% of women develop vulvovaginal candidiasis (thrush or yeast infection) at least once in their lifetime. The infection can be triggered by various factors such as courses of antibiotics or new sexual partners, but most episodes have no identifiable trigger. The infection is more common in pregnancy, after treatment with antibiotics, and in women taking hormone replacement therapy (HRT; figure 1). HIV-infected women have the same incidence as non-HIV-infected women. Diagnosis of vulvovaginal candidiasis is established by a combination of microscopic examination showing yeasts, hyphae, culture, or a combination of all from a vulval or vaginal swab in the presence of compatible clinical signs and symptoms.2 The most common pathogen is Candida albicans, but several non-albicans Candida species can cause symptoms.3

Vulvovaginal candidiasis usually responds rapidly to topical or oral antifungal therapy, but a chronic subtype has recently been described.<sup>45</sup> However, some women develop recurrent vulvovaginal candidiasis, which is arbitrarily defined as four or more episodes every year. Suppressive therapy is used in these patients, which normally provides full resolution of symptoms for the duration of the treatment. After withdrawal of suppressive therapy, most patients have only occasional episodes; however, many others need another period of suppressive therapy and often for prolonged durations.

The severity of symptoms in women with recurrent vulvovaginal candidiasis varies from moderate to severe, but invariably affects quality of life and is associated with considerable stress. <sup>6-11</sup> In addition to pruritus, soreness, and discomfort (appendix p 4), women with recurrent vulvovaginal candidiasis often report loss of confidence and self-esteem, inability to carry on with their normal

physical activities, and difficulties with their sexual life and intimate relationships. Reports of feeling "dirty" and suspicions about sexually transmitted infection acquired from their partner are almost universal.<sup>8</sup> Male partners can develop penile irritation, consequent to vulvovaginal candidiasis.<sup>12</sup> Many assumed causes are identified and corrected (such as change in underwear, douches, dietary adjustment, or change in contraception) and therapies tried, but most with little success.

The treatment market includes antifungal pessaries and single (fluconazole) or two-dose (itraconazole) oral therapy. A large number of different topical azoles are sold, many generic, with good efficacy for single-episode vulvovaginal candidiasis. The estimated global market is US\$600 million for gynaecological products and includes \$257 million of sales of the market leader Canesten (clotrimazole; Bayer, Leverkusen, Germany) in 2013, most of which was for vulvovaginal candidiasis. A substantial proportion of the sales of fluconazole (\$242 million in 2013) and itraconazole (\$350 million in 2011) are for vulvovaginal candidiasis. It is not possible to separate out the vulvovaginal candidiasis and recurrent vulvovaginal candidiasis market segments.

No global estimate of the prevalence of recurrent vulvovaginal candidiasis has previously been reported and several factors could increase its frequency in coming decades. The pathogenesis of the disease is poorly understood, 3.10 and might partly have a genetic basis. 15.16 Azole resistance in *C albicans* has now been described in women with vulvovaginal candidiasis 17-19 and replacement of *C albicans* by the fluconazole-resistant *Candida glabrata* is frequently recognised. Drivers for increased rates of vulvovaginal candidiasis are an ageing but sexually active population using HRT, 20 antibiotic misuse, and increased numbers of patients with

#### Lancet Infect Dis 2018

Published Online August 2, 2018 http://dx.doi.org/10.1016/ \$1473-3099(18)30103-8

Global Action Fund for Fungal Infections, Geneva, Switzerland (Prof D W Denning FRCP): University of Manchester and National Aspergillosis Centre. Wythenshawe Hospital. Manchester University Hospital Foundation Trust, Manchester Academic Health Science Centre, Manchester, UK (Prof D W Denning, M Kneale BSc. R Rautemaa-Richardson ERCPath): School of Medicine, Wayne State University, Detroit, MI, USA (Prof J D Sobel MD); and Mycology Reference Centre Manchester, Wythenshawe Hospital, Manchester, UK (R Rautemaa-Richardson)

Correspondence to: Prof David W Denning, National Aspergillosis Centre, Wythenshawe Hospital, Manchester M23 9LT, UK ddenning@manchester.ac.uk

See Online for appendix

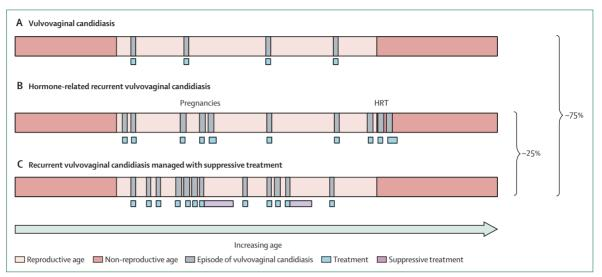


Figure 1: Patterns of vulvovaginal candidiasis

(A) Uncomplicated vulvovaginal candidiasis during reproductive life (approximate 75% lifetime risk¹). (B) Vulvovaginal candidiasis triggered by hormonal changes—eg, puberty, pregnancy, menopause, or use of hormonal contraception or hormone replacement therapy (HRT). (C) Recurrent vulvovaginal candidiasis in healthy women without risk factors (approximate 25% lifetime risk [calculated in this Review]).

predisposing conditions such as diabetes treated with sodium-glucose cotransporter-2 (SGLT2) inhibitors.<sup>21</sup> The lifetime experience of women with vulvovaginal candidiasis is not well documented and single point-intime surveys usually only capture the current prevalence of recurrent vulvovaginal candidiasis, not lifetime experience, with few studies<sup>22,23</sup> exploring economic impact and none since 2000. Thus, we did a systematic review to estimate the global prevalence, lifetime incidence, and future impact of recurrent vulvovaginal candidiasis up to 2030, and likely economic impact.

### Methods

# Search strategy and selection criteria

For more on **GRADE** see http://www.gradeworkinggroup.org/

This systematic review adheres to PRISMA (Preferred Reporting Items for Systematic Reviews and Meta-Analyses) guidelines.24 One author (MK) searched the PubMed, Embase, and Web of Science databases for published and unpublished or hidden works from Jan 1, 1985, to Feb 28, 2016 (and updated the search on Oct 31, 2016), for population-based studies on the prevalence of recurrent vulvovaginal candidiasis, with the British Society for Medical Mycology recommended search terms "(vulvovaginal candidiasis, vaginal candidosis, vaginal candida)", combined with "(epidemiology OR prevalence)". In addition, we searched Embase with the term "exp vagina candidiasis/ep". Full search terms are listed in the appendix (p 1). Inclusion criteria were population-based studies reporting the prevalence of recurrent vulvovaginal candidiasis (defined as at least four episodes every year) in a defined population with either a confirmed microbiological diagnosis of vulvovaginal candidiasis or self-diagnosis (using treatment as a proxy). Identified papers were confirmed by two other authors

(RR-R and DWD). We also searched reference lists of retrieved articles. Papers in all languages with an English abstract were included.

We excluded studies that referred to selected populations (eg, sexually transmitted disease clinics), discussed colonisation or sporadic vulvovaginal candidiasis only, or that were not available online or through the library. Eligibility of papers was assessed by full-text review by MK and confirmed by two other authors (RR-R and DWD). To estimate global prevalence of recurrent vulvovaginal candidiasis, we included only papers that reported rates of this disease with a general population denominator as distinct from those seeking medical help. We assessed papers using modified GRADE criteria and discarded those with a GRADE score of 1 or lower (appendix pp 2-3).25 Because GRADE is primarily designed for assessment of clinical trials, we made the following modifications for this analysis: for the consistency domain, we assessed degree of consistency of incidence instead of consistency of effect, and for the effect size domain, we assessed population size (0, <500; +1, 500-5000; +2, >5000).

# Data extraction and prevalence calculations

Two authors extracted prevalence data from included papers (MK and RR-R). We then obtained population data by country and stratified age from the UN World Population Prospects 2012 database and used mediumfertility population growth statistics from this database to estimate the likely global burden of recurrent vulvovaginal candidiasis in 2012, and also extrapolated this to 2030, based on population growth of women aged 15–54 years. We derived global estimates of recurrent vulvovaginal candidiasis for four different age bands (15–24 years,

25–34 years, 35–44 years, 45–54 years) using the most recent multicountry estimate from the largest multicountry study with unbiased sampling. Our base case assumption was 75% of these estimates to allow for incorrect self-diagnosis, a well recognised problem with vulvovaginal candidiasis, 28–31 with sensitivity analyses with lower (–25%) and upper (+25%) bounds of the multicountry data. We calculated the estimated prevalence of recurrent vulvovaginal candidiasis per 100 000 females (ie, all ages) in each country.

To provide an alternative estimate, we estimated annual prevalence of recurrent vulvovaginal candidiasis per 100 000 females using a flat 6% estimate across each age band per country, derived from Foxman and colleagues' pooled prevalence estimate of 9%, which we reduced to take into account likely inaccuracy of self-diagnosis. To calculate the 9% pooled prevalence estimate, we included only studies with unbiased populations and microbiological diagnosis of recurrent vulvovaginal candidiasis. We grouped women with recurrent vulvovaginal candidiasis alongside those with chronic vulvovaginal candidiasis, because chronic disease is not fully accepted as clinically distinct from recurrent disease and we were unable to separate the two types in most of the identified studies. We applied the same calculations to the UN medium-fertility projections for population to estimate the future impact of recurrent vulvovaginal candidiasis up to 2030. We estimated lifetime incidence based on the data provided by Foxman and colleagues.27

There are no published estimates of the productivity losses associated with vulvovaginal candidiasis or recurrent vulvovaginal candidiasis. We therefore calculated annual productivity losses for 2010 on the basis of data from Aballéa and colleagues, the most recent multicountry estimate, in which the monetary equivalence of the annual productivity loss had been estimated for the UK, France, Spain, Italy, Germany, and the USA by use of 2010 World Bank data. The assumptions made are described in the appendix (p 3). All analyses were done in Excel (version 14.5.6 [2011 for Mac]).

## **Results**

Our searches identified 1052 records, of which 489 were unique articles (figure 2). 442 articles were not considered relevant after title and abstract screening, or were not available for analysis, leaving 47 full manuscripts to be assessed for eligibility. 39 articles were excluded because they were unrelated to epidemiology, provided no usable data, were of poor methodological quality, or did not assess prevalence of recurrent disease. Eight articles with robust denominator data and diagnosis or other objective indicator of vulvovaginal candidiasis were included for detailed analysis (see appendix p 2).<sup>12,22,27,32-36</sup> These studies consisted of a total of 17 365 patients from 11 countries.

Our base case was based on the largest unbiased study done in six countries.<sup>37</sup> In this study, a telephone survey in 6000 women in the USA, France, Germany, Italy, Spain,

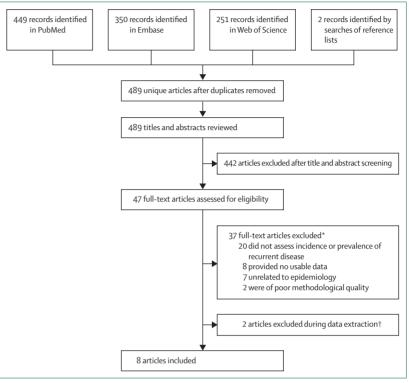


Figure 2: Literature search and study selection

\*The reasons for exclusion were usually multiple, but the most common was a lack of a suitable denominator to assess prevalence. The main criterion for exclusion is listed. †Two articles were excluded because the translation from a foreign language made it clear that they did not fulfil the diagnostic criteria for recurrent vulvovaginal candidiasis or did not have an appropriate denominator, or both.

and the UK found that 540 (9%) women had recurrent vulvovaginal candidiasis with some variation by age and country (table 1). The seven other selected articles support this base case. A prospective study in asymptomatic women aged 18-30 years, in which vaginal sampling and questionnaires were done at four timepoints over 36 months, showed that 496 (70%) of 709 women had Candida spp by culture at one timepoint, and 26 (4%) had it at all four timepoints.32 In a small family practice study in Melbourne, Australia, of 76 control women who completed a health questionnaire, two (3%) reported that they had recurrent vulvovaginal candidiasis monthly and another two (3%) reported that they had vulvovaginal candidiasis "almost all the time".  $^{33}$  1117 women aged 18-70 years (86% response rate) from five general practices in Melbourne reported vulvovaginitis by questionnaire: 798 (73%) of 1089 reported ever having an episode and more than 7% had four or more episodes in the past year.34 A larger survey in the USA found that 160 (8%) of 2000 women contacted through random telephone digit-dialling had four or more episodes of vulvovaginal candidiasis in the previous 12 months.<sup>22</sup> In eight cities in Italy, of 1138 women attending gynaecological clinics for any condition, 77 (10%) of 767 evaluable patients had a history of recurrent vulvovaginal candidiasis, with a mean number of

	15-24 years	25-34 years	35-44 years	45-54 years	15-54 years	
Global female population (2012)	595 454 000	572 804 000	468 421 000	381388000	1968068000	
Prevalence (%)	5.39%	9.00%	7.64%	5.95%	7.00%	
Estimated prevalence (base case)	32 095 000	47 052 000	35387000	22 693 000	137 627 000	
Base case +25%	40 012 000	58 082 000	44 073 000	28 037 000	172 034 000	
Base case –25%	24 007 000	35 029 000	26 084 000	17 002 000	103 220 000	

Table 1: Age-specific prevalence of self-reported recurrent vulvovaginal candidiasis from a survey of 6000 women in six countries and global prevalence by 10-year age group<sup>27</sup>

6.8 episodes in 12 months, of which 91% were not medically confirmed.<sup>12</sup> In an online survey in the USA and five European countries of 6010 women's experiences of and attitudes towards vulvovaginal candidiasis and bacterial vaginosis, 1945 provided full responses and 875 (44%) women thought that they had had an episode of vulvovaginal candidiasis, of whom 175 (20%) had one episode, 394 (45%) had two to five recurrences, 254 (29%) had five to 20 episodes, and 53 (6%) had more than 20 episodes.<sup>35</sup> Among 495 randomly selected Turkish women attending a gynaecology clinic, 53 (11%) reported current recurrent vulvovaginal candidiasis and 98 (20%) a history of recurrent vulvovaginal candidiasis.<sup>36</sup>

Since our base case is based on self-reported vulvovaginal candidiasis, we used an annual prevalence of 75% of the estimates to allow for incorrect self-diagnosis, a well recognised problem with vulvovaginal candidiasis, <sup>28-31</sup> with sensitivity analyses with lower (–25%) and upper (+25%) bounds of the multicountry data. Our base case also stratified the estimates by 10-year age group, and as an alternative approach we used a flat 6% rate across all age groups.

Using our base case, we estimated 137627000 (range 103221000–172034000) women worldwide are affected by recurrent vulvovaginal candidiasis, with a global annual prevalence of 3871 per 100 000 females (table 2). The group with the highest prevalence was women aged 25-34 years, with an estimated 47052000 affected (35289000-58815000; table 2). As expected, numbers were highest in the most populous countries (table 2), but also reflected country sex demographics (figure 3). Base case estimates of recurrent vulvovaginal candidiasis in the female population varied from as low as 2990 and 3063 per 100 000 in Timor-Leste and Niger, respectively, to 5580 per 100 000 in the United Arab Emirates, reflecting female population demographics. Using the alternative, flat 6% model, we derived a total of 118 084 000 women affected by recurrent vulvovaginal candidiasis worldwide.

Using medium-fertility population growth statistics from the UN World Population Prospects 2012 database, we estimated the likely global burden of recurrent vulvovaginal candidiasis to 2030. The UN estimates that the female population will grow from 3.4 billion to 4.181 billion between 2012 and 2030. By 2030, the population of women with recurrent vulvovaginal candidiasis each year is estimated to increase to almost 158 million,

resulting in 20 240 664 extra cases with current trends using base case estimates (appendix p 4), or by 17 million using the flat 6% scenario (appendix p 5).

Foxman and colleagues<sup>27</sup> obtained data on the duration of symptoms of recurrent vulvovaginal candidiasis, linked with age, for 2471 women. Most women reported the duration of recurrent vulvovaginal candidiasis to be 1–2 years, although a minority had symptoms for 4 or 5 years, and some for longer. By the age of 50 years, 618 (25%) of 2471 women had had recurrent vulvovaginal candidiasis. Applying this figure to the estimated 1.968 billion women aged 15–54 years alive in 2012,<sup>28</sup> 372 million would have had or were living with recurrent vulvovaginal candidiasis.

Based on our base case estimates and the amount of time off work in high-income countries (33 hours per year),<sup>37</sup> annual hours actually worked, and average annual female wages in these countries, we estimated the total annual lost productivity to be \$14·39 billion in 2010, even when 47 countries or territories were excluded because of a lack of available data. Estimates of lost productivity for individual countries are given in the appendix (p 6).

#### Discussion

On the basis of this systematic review, recurrent vulvovaginal candidiasis probably affects more than 130 million women in any given year, with a global annual prevalence of 3871 per 100 000 females. This figure lies on a similar scale to the 300 million people estimated to have depression, 200 million adults with asthma, and 199 million women with premenstrual syndrome.<sup>38</sup> We have predicted more than 20 million extra cases of recurrent vulvovaginal candidiasis by 2030. The vast majority of the increased world population in 2030 is expected to live in developing countries,<sup>27</sup> potentially exacerbating the impact of an increased burden of this disease, in view of frequent imprecise diagnosis, incorrect empirical therapy, unaffordable or inaccessible antifungal therapy, and the emergence of azole-resistant Candida spp causing recurrent vulvovaginal candidiasis.

Recurrent vulvovaginal candidiasis and its chronic subtype are syndromes that might or might not be pathogenetically or clinically distinct, and they probably represent a continuum of vaginal response to *Candida* spp. For estimation purposes, we attempted to estimate the incidence of chronic vulvovaginal

	Female population	Females aged 15–54 years	Flat 6% case burden	6% case prevalence per 100 000 females	Base case burden	Base case -25%	Base case +25%	Base case prevalen per 100 000 femal
Worldwide	3 430 235 000	1968068000	118 084 000	3323	137627000	103220000	172 034 000	3871
China	655 638 000	416 867 800	25 012 000	3815	29 082 000	21812000	36 353 000	4436
India	581881000	337 674 000	20261000	3482	23 630 000	17723000	29538000	4061
USA	158718000	86125000	5168000	3256	5 992 000	4494000	7490000	3775
Indonesia	119 589 000	70591000	4235000	3542	5 003 000	3753000	6 254 000	4184
Brazil	99109000	59 283 000	3 557 000	3589	4185000	3139000	5232000	4223
Pakistan	84223000	47 167 000	2830000	3360	3260000	2 445 000	4 075 000	3871
Nigeria	78 512 000	38564000	2314000	2947	2 676 000	2 007 000	3345000	3409
Russia	77 263 000	44 012 000	2641000	3418	3 077 000	2308000	3846000	3982
Bangladesh	74391000	44 206 000	2652000	3565	3110000	2332000	3887000	4180
Japan	65317800	30894000	1854000	2838	2193000	1645000	2741000	3357
Mexico	60 843 000	35 536 000	2132000	3504	2495000	1871000	3118000	4100
Philippines	46 599 000	25 836 000	1550000	3327	1795 000	1346 000	2244000	3853
Vietnam	45 077 000	28269000	1696000	3763	1976 000	1482000	2 470 000	4384
Ethiopia	43 530 000	21124000	1267000	2912	1454000	1090000	1817000	3340
Germany	42342000	21977000	1319 000	3114	1532 000	1149 000	1915 000	3619
Egypt	38869000	21812000	1309000	3367	1518 000	1138 000	1897000	3905
Iran	36806000	24131000	1448 000	3934	1704000	1278 000	2130 000	4630
	36701000	21564000						
Turkey			1294000	3525	1523 000	1142 000 1106 000	1903000	4149
Thailand	33 849 000	20 911 000	1255 000	3707	1475 000		1844 000	4358
France	32 656 000	16573000	994000	3045	1157 000	867800	1446 000	3543
UK 	31544000	16708000	1002000	3178	1169 000	877 000	1461000	3707
DR Congo	31301000	14 974 000	898 000	2870	1030000	773 000	1288000	3292
Italy	31149 000	16 066 000	964000	3095	1137000	853 000	1421000	3650
Myanmar	26731000	16614000	997 000	3729	1176000	882 000	1470000	4400
South Africa	26 500 000	15 255 000	915 000	3454	1063000	798 000	1329 000	4013
Ukraine	24804000	13 662 000	820 000	3305	957 000	718 000	1197 000	3860
South Korea	24346000	14844000	891000	3658	1047000	785 000	1309000	4301
Colombia	23591000	13845000	831000	3521	970 000	727 000	1212000	4110
Spain	23381000	12891000	773 000	3308	926 000	695 000	1158000	3961
Tanzania	22 498 000	10805000	648 000	2882	748 000	561000	935 000	3323
Argentina	20621000	11 258 000	675 000	3276	792 000	594000	989000	3839
Kenya	20492000	10476000	629 000	3067	728 000	546 000	910 000	3554
Poland	19749000	11 045 000	663 000	3356	780 000	585 000	975 000	3950
Algeria	18320000	11430000	686 000	3743	807 000	605 000	1009000	4404
Sudan	17764000	9 042 000	543 000	3054	628 000	471 000	786 000	3538
Canada	17 200 000	9614000	577 000	3354	670 000	503 000	838 000	3897
Uganda	16 952 000	7741000	464 000	2740	531 000	399 000	664000	3135
Morocco	16 088 000	9842000	591000	3671	690 000	518 000	863 000	4291
Iraq	15 299 000	7880000	473 000	3090	550 000	412 000	687 000	3594
Peru	14597000	8407000	504000	3456	589 000	441 000	736 000	4032
Malaysia	14539 000	8894000	534000	3670	622 000	467 000	778 000	4281
Venezuela	14 468 000	8384000	503 000	3477	587000	440 000	733 000	4056
Afghanistan	13 983 000	6396000	384000	2744	439 000	329 000	549 000	3139
Uzbekistan	13 955 000	8478000	509 000	3645	586 000	440 000	733 000	4201
Nepal				3256		388 000		
	13751000	7462000	447 800		518 000		647 000	3765
North Korea	12531000	7422000	445 000	3554	519 000	389 000	648 000	4139
Mozambique	12 288 000	5908000	354000	2885	408 000	306 000	511 000	3324
Ghana	12 256 000	6 607 000	396 000	3234	462 000	346 000	577 000	3766
Saudi Arabia	11866000	6 948 000	417 000	3513	494000	371 000	618 000	4166

Table 2: Number of women with recurrent vulvovaginal candidiasis and annual global prevalence per 100 000 females in the 50 most populous countries (by females), using base case estimates and a flat 6% rate

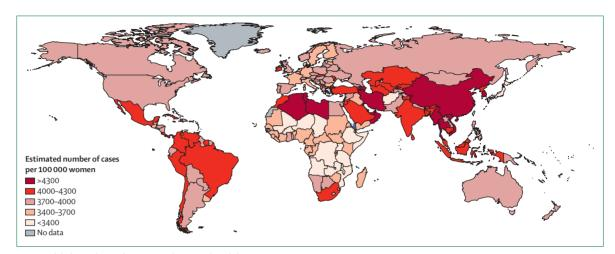


Figure 3: Global prevalence of recurrent vulvovaginal candidiasis per 100 000 women (in 2013)
Estimated using the 6% flat rate for women 15–54 years of age. Prevalence primarily reflects the variable demographics of women in their reproductive years globally.

candidiasis, but the ratios provided in the published work are quite variable, and strict diagnostic criteria have not been applied. In a report by Sawyer and colleagues,33 a similar proportion of women reported having vulvovaginal candidiasis monthly (3%) or almost all the time (3%). In the recent study by Foxman and colleagues, 27 28 (5%) of 536 women with recurrent vulvovaginal candidiasis reported 8 or more years of disease and 66 (12%) reported 5 or more years, which could reflect intermittent or semi-continuous symptoms. If the assumption that 12% approximates to the subpopulation of chronic vulvovaginal candidiasis, this equates to 16 928 000 (range 12 696 000-21160 000) women with chronic or recurrent vulvovaginal candidiasis, or both, for 5 years or more. No comparative age-specific information for recurrent vulvovaginal candidiasis or chronic vulvovaginal candidiasis has been published. This supposition needs further study.

The estimated global burden of recurrent vulvovaginal candidiasis is high, but given the changing age structure of the global female population and prevalence of diseases that increase risk for vulvovaginal candidiasis, it is likely to increase. As populations age and remain reasonably healthy, sexual activity also extends into middle and old age. The use of HRT is increasingly common (global market is projected to exceed \$3.3 billion by 2020), partly to alleviate menopausal symptoms and partly to improve sexual experience. Increased sexual adventurousness in the over 50s is leading to increasing sexually transmitted disease and presumably vulvovaginal candidiasis.39 The new antidiabetic agents SGLT2 inhibitors (dapagliflozin and canagliflozin), which increase glycosuria, also increase episodes of vulvovaginal candidiasis.21,40,41 In view of the large number of people with non-insulin-dependent diabetes worldwide (>300 million), the number of cases of vulvovaginal candidiasis is set to rise. Women with cystic fibrosis are also frequently affected and

living longer.<sup>33,42,43</sup> Antibiotic use increases the rate of vulvovaginal candidiasis—by 23% in one questionnaire study of vulvovaginitis,<sup>34</sup> which is caused by *Candida* spp in more than 90% of cases.<sup>44</sup> Therefore, the prevalence of recurrent vulvovaginal candidiasis is more likely to increase than decrease in the future.

There is a small peak of recurrent vulvovaginal candidiasis in postmenopausal women taking HRT, assumed to be 55 years or older.<sup>20,45</sup> A surprisingly large number of postmenopausal women are affected. In a study of women aged 62.5 years from a private practice in Australia, culture-positive clinical vulvovaginal candidiasis was found in 70 (49%) women on HRT compared with 79 (1%) women who were not on HRT.<sup>20</sup> Most women with vulvovaginal candidiasis who were taking HRT had a history of the infection (23 [68%] of 34) before menopause. The risk of vulvovaginal candidiasis seemed to be similar in those taking systemic and local HRT. However, it is not possible to estimate the global number of postmenopausal women with vulvovaginal candidiasis because the absolute risk of vulvovaginal candidiasis in women taking oral or vaginal oestrogen replacement has not been determined, the rates of HRT use vary substantially in different high-income countries, and HRT is used less frequently in low-income and lower middle-income countries.<sup>46</sup> Careful study of the interrelationship between HRT and vulvovaginal candidiasis and its impact on quality of life is required.

Vulvovaginal candidiasis is a common reason for medical, nursing, and pharmacist consultation. Before the availability of over-the-counter antifungal treatment in the USA, approximately 13 million cases of vulvovaginal candidiasis annually accounted for 10 million visits to the gynaecologist. In 1995 in the USA, medical costs for vulvovaginal candidiasis were estimated to be \$1-8 billion, with approximately 50% related to doctor visit costs. With the advent of over-the-counter treatments, this cost is likely to have fallen, but there are no recent estimates.

Most women with physician or self-diagnosed vulvovaginal candidiasis use expensive oral and occasionally vaginal probiotics in the absence of data confirming therapeutic benefit. No estimates of the direct health-care and treatment costs of recurrent vulvovaginal candidiasis exist, but they are likely to be substantial.

True population-based studies on recurrent vulvovaginal candidiasis are rare. Remarkably few studies have been done in unselected populations of women, and almost all have been in women attending a gynaecologist or sexually transmitted disease clinic with vaginal symptoms, and therefore tend to exaggerate the frequency of vulvovaginal candidiasis and recurrent vulvovaginal candidiasis. Also, many studies rely on self-diagnosis and reporting. Recurrent vulvovaginal candidiasis and recurrent episodes of bacterial vaginosis are often confused by affected women. Many other genital conditions such as inflammatory dermatological conditions of the vulva including lichen sclerosus, vulvar vestibulitis syndrome, desquamative inflammatory vaginitis, vulvar dermatoses, contact dermatitis, and physiological leucorrhoea are also often mistaken for vulvovaginal candidiasis, and these are the primary reasons we reduced our base case estimate to 75% of the self-reported figure. Diagnosis of other common infections and other disorders, notably bacterial vaginosis, is often made without clinical examination or microscopy, creating an intrinsic weakness of our estimates. We do not believe that a truly robust community estimate of sufficient scale is experimentally achievable, unless pointof-care testing by women is possible and reliable. At present, women would have to be studied carefully for at least 12 months and any symptoms would require a diagnostic assessment with the combination of clinical examination, microscopy, and culture; many women would not volunteer for such a study.

There are several assumptions in our estimates. The most profound is that recurrent vulvovaginal candidiasis affects women with equal frequency in all populations, which is highly unlikely to be the case, even if present in all populations. In Europe and North America, variation in prevalence of self-reported recurrent vulvovaginal candidiasis was present within regions of Spain, Italy, and the USA.27 A survey of bacterial vaginosis in teenagers in Ecuador found a remarkably high prevalence compared with that in Europe,48 suggestive of substantial population variation of vulvovaginal candidiasis. With respect to the economic estimates, we have assumed that all women with recurrent vulvovaginal candidiasis are working, because clinically they are likely to have the disease between 15 and 54 years of age. We also assumed that workers and those not working in paid employment have an equal risk of recurrent vulvovaginal candidiasis. Because working women older than 54 years of age are included in some of the national economic estimates, there could be a small overestimation of equivalent productivity loss in women older than 55 years. However, some of these older women will have recurrent vulvovaginal candidiasis, which we have been unable to model accurately, reducing the overestimation of economic loss. We did not use a multiplier to account for additional company losses as with other studies, 49,50 which means our figure is likely to be an underestimate of overall loss due to time off work for recurrent vulvovaginal candidiasis. Finally, our economic estimates are based entirely on data from 2010. As we predict a rise in the affected population, the true cost of recurrent vulvovaginal candidiasis is likely to rise.

Recurrent vulvovaginal candidiasis can be controlled by long-term suppressive antifungal therapy but cure is usually elusive, <sup>10,51</sup> unless the condition remits. An exploratory randomised controlled vaccine study has recently been completed (NCT01926028) after findings of long-lasting protection in rats with a different preparation and human safety data. <sup>52,53</sup> Vaccine efficacy was partial, particularly in those younger than 40 years of age. <sup>54</sup> Should this vaccine prove its worth clinically, this would provide a major benefit to affected women.

Despite its limitations, our systematic review provides a comprehensive assessment of the prevalence of recurrent vulvovaginal candidiasis and an estimate of the worldwide prevalence of the disease. Recurrent vulvovaginal candidiasis is a debilitating, long-term condition in women and its prevalence has been poorly documented across the world. The pathogenesis of the disease is poorly understood and, in view of its impact on women's health, requires better solutions than are currently available. Some patients at greatest risk are well known: women with diabetes; women requiring frequent antibiotics, usually for relapsing chest or urinary infections; women with cystic fibrosis; and those with a history of frequent episodes of vulvovaginal candidiasis. These women need better information and support, combined with suppressive antifungal therapy. In the future, genetic testing may identify those most at risk and needing alternative management strategies. Resistance to fluconazole and other azoles requires alternative therapy, usually nystatin or boric acid pessaries, and these need to be accessible and affordable. Because the symptoms of bacterial vaginosis and vulvovaginal candidiasis are similar, a rapid, point-of-care test to distinguish between the two would be of great value in treatment decision making. Azole resistance can probably be addressed with such an approach, with potential for minimising the impact of oral triazole resistance, and allowing successful suppressive therapy. For women with resistant infections, alternative antifungal therapies are on the horizon.55 Improvement of women's health is a realistic target if the problem of recurrent vulvovaginal candidiasis is addressed.

#### Contributors

DWD conceived the project, wrote the first draft of the report, and contributed to revisions. MK did the literature modelling and literature searches, and contributed to writing of the report. JDS contributed to the

criteria for paper acceptance, and to key assumptions underlying the paper's conclusions, provided figure S1 in the appendix, and contributed to drafting and redrafting of the report. RR-R contributed to the design of the systematic review, contributed to writing of the report, evaluated published papers and abstracts, conceived figure 1, and addressed all of the revisions

#### Declaration of interests

DWD and family hold founder shares in F2G, a University of Manchester spin-out antifungal discovery company. He acts or has recently acted as a consultant to Astellas, Sigma-Tau, Basilea, Scynexis, Cidara, Biosergen, Quintiles, Pulmatrix, Pulmocide, and Zambon; and has received grants from Pfizer, Gilead, MSD, and Astellas. In the past 3 years, he has been paid for talks on behalf of Astellas, Dynamiker, Gilead, Mylan, Merck, and Pfizer. All other authors declare no competing interests.

#### References

- Sobel JD. Vulvovaginal candidosis. Lancet 2007; 369: 1961-71.
- Gonclaves B, Ferreira C, Alves CT, et al. Vulvovaginal candidiasis: epidemiology, microbiology and risk factors. Crit Rev Microbiol 2015; 42: 905–77
- 3 Ilkit M, Guzel AB. The epidemiology, pathogenesis, and diagnosis of vulvovaginal candidosis: a mycological perspective. *Crit Rev Microbiol* 2011; 37: 250–61.
- Fischer G. Chronic vulvovaginal candidiasis: what we know and what we have yet to learn. Australas J Dermatol 2012; 53: 247–54.
- 5 Hong E, Dixit S, Fidel PL, Bradford J, Fischer G. Vulvovaginal candidiasis as a chronic disease: diagnostic criteria and definition. J Low Genit Tract Dis 2014; 18: 31–38.
- 6 Aballéa S, Guelfucci F, Wagner J, et al. Subjective health status and health-related quality of life among women with recurrent vulvovaginal candidosis (RVVC) in Europe and the USA. Health Oual Life Outcomes 2013; 11: 169.
- 7 Chapple A. Vaginal thrush: perceptions and experiences of women of south Asian descent. Health Educ Res 2001; 16: 9–19.
- 8 Irving G, Miller D, Robinson A, Reynolds S, Copas AJ. Psychological factors associated with recurrent vaginal candidiasis: a preliminary study. Sex Transm Infect 1998; 74: 334–38.
- 9 Powell K. Vaginal thrush: quality of life and treatments. Br J Nurs 2010; 19: 1106–11.
- 10 Sobel JD. Recurrent vulvovaginal candidiasis. Am J Obstet Gynecol 2016; 214: 15–21.
- 11 Ehrström SM, Kornfeld D, Thuresson J, Rylander E. Signs of chronic stress in women with recurrent candida vulvovaginitis. Am J Obstet Gynecol 2005; 193: 1376–81.
- 12 Corsello S, Spinillo A, Osnengo G, et al. An epidemiological survey of vulvovaginal candidiasis in Italy. Eur J Obstet Gynecol Reprod Biol 2003; 110: 66–72.
- 13 Bayer. 2013 integrated annual report. https://www.bayer.com/en/ar-2013.pdfx?forced=true (accessed Feb 12, 2018).
- 14 Pfizer. Financial report 2013. http://www.annualreports.co.uk/ HostedData/AnnualReportArchive/p/NYSE\_PFE\_2013.pdf (accessed Feb 12, 2018).
- Tian C, Hromatka BS, Kiefer AK, et al. Genome-wide association and HLA region fine-mapping studies identify susceptibility loci for multiple common infections. *Nat Commun* 2017; 8: 599.
- 16 Jaeger M, Carvalho A, Cunha C, et al. Association of a variable number tandem repeat in the NLRP3 gene in women with susceptibility to RVVC. Eur J Clin Microbiol Infect Dis 2016; 35: 797–801.
- Marchaim D, Lemanek L, Bheemreddy S, Kaye KS, Sobel JD. Fluconazole-resistant *Candida albicans* vulvovaginitis. *Obstet Gynecol* 2012; 120: 1407–14.
- Ying C, Zhang H, Tang Z, Chen H, Gao J, Yue C. Antifungal susceptibility and molecular typing of 115 Candida albicans isolates obtained from vulvovaginal candidiasis patients in 3 Shanghai maternity hospitals. Med Mycol 2016; 54: 394–99.
- 19 Brandolt TM, Klafke GB, Gonçalves CV, et al. Prevalence of Candida spp. in cervical-vaginal samples and the in vitro susceptibility of isolates. Braz J Microbiol 2017; 48: 145–50.
- 20 Fischer G, Bradford J. Vulvovaginal candidiasis in postmenopausal women: the role of hormone replacement therapy. *I Low Genit Tract Dis* 2011: 15: 263–67.

- 21 Nyirjesy P, Sobel JD, Fung A, et al. Genital mycotic infections with canagliflozin, a sodium glucose co-transporter 2 inhibitor, in patients with type 2 diabetes mellitus: a pooled analysis of clinical studies. Curr Med Res Opin 2014; 30: 1109–19.
- 22 Foxman B, Barlow R, D'Arcy H, Gillespie B, Sobel JD. Candida vaginitis: self-reported incidence and associated costs. Sex Transm Dis 2000; 27: 230–35.
- 23 Lipsky MS, Waters T, Sharp LK. Impact of vaginal antifungal products on utilization of health care services: evidence from physician visits. J Am Board Fam Pract 2000; 13: 178–82.
- 24 Moher D, Liberati A, Tetzlaff J, Altman DG; PRISMA Group. Preferred reporting items for systematic reviews and meta-analyses: the PRISMA statement. BMJ 2009; 339: b2535.
- 25 Guyatt GH, Oxman AD, Kunz R, Vist GE, Falck-Ytter Y, Schünemann HJ. What is "quality of evidence" and why is it important to clinicians? *BMJ* 2008; 336: 995–98.
- 26 UN. World population prospects: the 2012 revision, DVD edition. New York, NY: United Nations, 2013.
- Poxman B, Muraglia R, Dietz J-P, Sobel JD, Wagner J. Prevalence of recurrent vulvovaginal candidiasis in 5 European countries and the United States: results from an internet panel survey. J Low Genit Tract Dis 2013; 17: 340–45.
- Ferris DG, Nyirjesy P, Sobel JD, Soper D, Pavletic A, Litaker MS. Over-the-counter antifungal drug misuse associated with patient-diagnosed vulvovaginal candidiasis. *Obstet Gynecol* 2002; 99: 419–25.
- 29 Ryan-Wenger NA, Neal JL, Jones AS, Lowe NK. Accuracy of vaginal symptom self-diagnosis algorithms for deployed military women. Nurs Res 2010: 59: 2–10.
- 30 Sihvo S, Ahonen R, Mikander H, Hemminki E. Self-medication with vaginal antifungal drugs: physicians' experiences and women's utilization patterns. Fam Pract 2000; 17: 145–49.
- 31 Vergers-Spooren H, van der Meijden W, Luijendijk A, Donders G. Self-sampling in the diagnosis of recurrent vulvovaginal candidosis. J Low Genit Tract Dis 2013; 17: 187–92.
- 32 Beigi R, Meyn L, Moore D, Krohn M, Hillier S. Vaginal yeast colonization in nonpregnant women: a longitudinal study. Obstet Gynecol 2004; 104: 926–30.
- 33 Sawyer SM, Bowes G, Phelan PD. Vulvovaginal candidiasis in young women with cystic fibrosis. BMJ 1994; 308: 1609.
- 34 Pirotta MV, Gunn JM, Chondros P. "Not thrush again!" Women's experience of post-antibiotic vulvovaginitis. Med J Aust 2003; 179: 43–46.
- 35 Johnson SR, Griffiths H, Humberstone FJ. Attitudes and experience of women to common vaginal infections. J Low Genit Tract Dis 2010; 14: 287–94.
- 36 Güzel AB, Küçükgöz-Güleç U, Aydin M, Gümral R, Kalkanci A, Ilkit M. Candida vaginitis during contraceptive use: the influence of methods, antifungal susceptibility and virulence patterns. J Obstet Gynaecol 2013; 33: 850–56.
- 37 Organisation for Economic Co-operation and Development. OECD. Stat. Paris, France: Organisation for Economic Co-operation and Development, 2014. http://stats.oecd.org/ (accessed Feb 1, 2014).
- 38 Vos T, Flaxman AD, Naghavi M, et al. Years lived with disability (YLDs) for 1160 sequelae of 289 diseases and injuries 1990–2010: a systematic analysis for the Global Burden of Disease Study 2010. Lancet 2012; 380: 2163–96.
- 39 Emanuel EJ. Sex and the single senior. The New York Times (New York), Jan 18, 2014.
- 40 Johnsson KM, Ptaszynska A, Schmitz B, Sugg J, Parikh SJ, List JF. Vulvovaginitis and balanitis in patients with diabetes treated with dapagliflozin. J Diabetes Complications 2013; 27: 479–84.
- 41 Nyirjesy P, Zhao Y, Ways K, Usiskin K. Evaluation of vulvovaginal symptoms and Candida colonization in women with type 2 diabetes mellitus treated with canagliflozin, a sodium glucose co-transporter 2 inhibitor. Curr Med Res Opin 2012; 28: 1173–78.
- 42 Lyon A, Gunn E, Haworth D, Bilton D. Is genital Candida infection a significant problem for adults with cystic fibrosis? J Cystic Fibrosis 2004; 3 (suppl 1): 97 (abstract 373).
- 43 Woolnough EM, Jones A, Webb AK. Is candidiasis a problem in adults with cystic fibrosis? A prospective study. *Thorax* 2004; 59: 578
- 44 Bluestein D, Rutledge C, Lumsden L. Predicting the occurrence of antibiotic-induced candidal vaginitis (AICV). Fam Pract Res J 1991; 11: 319–26.

- 45 Dennerstein GJ, Ellis DH. Oestrogen, glycogen and vaginal candidiasis. *Aust NZJ Obstet Gynaecol* 2001; 41: 326–28.
- 46 Jolleys JV, Olesen F. A comparative study of prescribing of hormone replacement therapy in USA and Europe. *Maturitas* 1996; 23: 47–53.
- 47 Kent HL. Epidemiology of vaginitis. Am J Obstet Gynecol 1991; 165: 1168–76.
- 48 Vaca M, Guadalupe I, Erazo S, et al. High prevalence of bacterial vaginosis in adolescent girls in a tropical area of Ecuador. BJOG 2010; 117: 225–28.
- 49 Mitchell RJ, Bates P. Measuring health-related productivity loss. Popul Health Manag 2011; 14: 93–98.
- 50 Nicholson S, Pauly MV, Polsky D, Sharda C, Szrek H, Berger ML. Measuring the effects of work loss on productivity with team production. *Health Econ* 2006; 15: 111–23.
- 51 Donders G, Bellen G, Byttebier G, et al. Individualized decreasing-dose maintenance fluconazole regimen for recurrent vulvovaginal candidiasis (ReCiDiF trial). Am J Obstet Gynecol 2008; 199: 613.e1–9.

- 52 De Bernardis F, Amacker M, Arancia S, et al. A virosomal vaccine against candidal vaginitis: immunogenicity, efficacy and safety profile in animal models. *Vaccine* 2012; 30: 4490–98.
- 53 Schmidt CS, White CJ, Ibrahim AS, et al. NDV-3, a recombinant alum-adjuvanted vaccine for Candida and *Staphylococcus aureus*, is safe and immunogenic in healthy adults. *Vaccine* 2012; 30: 7594–600.
- 54 Brand SR, Degenhardt TP, Person K, et al. A phase 2, randomized, double-blind, placebo-controlled, dose-ranging study to evaluate the efficacy and safety of orally-administered VT-1161 in the treatment of recurrent vulvovaginal candidiasis. Am J Obstet Gynecol 2018; 218: 624.e1-624.e9.
- 55 Perfect JR. The antifungal pipeline: a reality check. Nat Rev Drug Discov 2017; 16: 603–16.
- © 2018 Elsevier Ltd. All rights reserved.